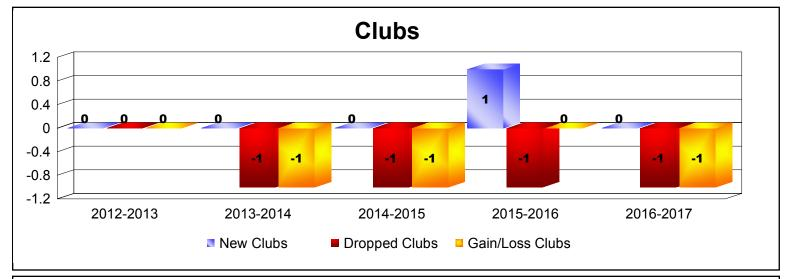
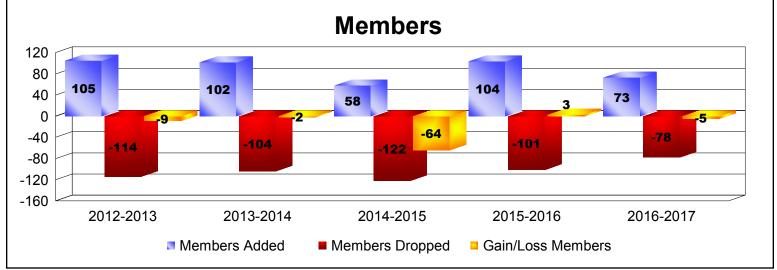
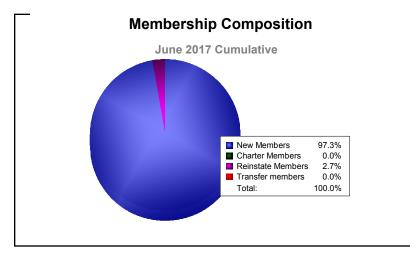
District 38 L

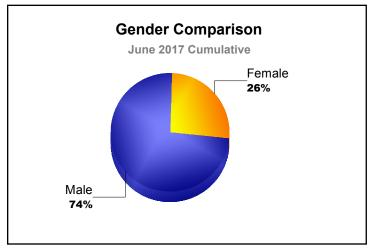
As of June 2017 Cumulative

Year	New Clubs	Dropped Clubs	Gain/ Loss Clubs	New Members	Charter Members	Reinstate Members	Transfer Members	Total Member Added	Total Members Dropped	Gain/ Loss Members
2012-2013	0	0	0	96	2	4	3	105	-114	-9
2013-2014	0	-1	-1	92	1	2	7	102	-104	-2
2014-2015	0	-1	-1	53	0	1	4	58	-122	-64
2015-2016	1	-1	0	71	24	3	6	104	-101	3
2016-2017	0	-1	-1	71	0	2	0	73	-78	-5
Average	0	-1	-1	77	5	2	4	88	-104	-15









MBR0065 Page 1 of 1 7/21/2017 12:52:55PM